

# Strategic Compensation

A Human Resource Management Approach



## **Strategic Compensation**

A Human Resource Management Approach



# Strategic Compensation

A Human Resource Management Approach

## Joseph J. Martocchio

University of Illinois at Urbana-Champaign

NINTH EDITION



## In Loving Memory of Orlando "Lundy" Martocchio

Vice President, Business Publishing: Donna Battista

Editor-in-Chief: Stephanie Wall

Senior Acquisitions Editor: Kris Ellis-Levy Program Manager Team Lead: Ashley Santora

Program Manager: Sarah Holle Editorial Assistant: Lauren Russell

Vice President, Product Marketing: Maggie Moylan Director of Marketing, Digital Services and

Products: Jeanette Koskinas

Executive Product Marketing Manager: Anne Fahlgren Field Marketing Manager: Lenny Ann Raper Senior Strategic Marketing Manager: Erin Gardner Product Marketing Assistant: lessica Quazza Project Manager Team Lead: Jeff Holcomb Project Manager: Meghan DeMaio Operations Specialist: Diane Peirano Creative Director: Blair Brown Senior Art Director: Janet Slowik

Interior and Cover Designer: Integra Software Services Pvt. Ltd.

Cover Image: Cowardlion/Shutterstock

VP, Director of Digital Strategy & Assessment: Paul Gentile

Manager of Learning Applications: Paul Deluca

Digital Editor: Brian Surette

Digital Studio Project Manager: Monique Lawrence

Full-Service Project Management and Composition: Integra

Software Services Pvt. Ltd. **Printer/Binder:** RR Donnelley **Cover Printer:** Phoenix Color **Text Font:** 10/12, Times LT Pro Roman

Credits and acknowledgments borrowed from other sources and reproduced, with permission, in this textbook appear on the appropriate page within text.

Microsoft® and Windows® are registered trademarks of the Microsoft Corporation in the U.S.A. and other countries. Screen shots and icons reprinted with permission from the Microsoft and/or its respective suppliers make no representations about the suitability of the information contained in the documents and related graphics published as part of the services for any purpose. All such documents and related graphics are provided "as is" without warranty of any kind. Microsoft and/or its respective suppliers hereby disclaim all warranties and conditions with regard to this information, including all warranties and conditions of merchantability, whether express, implied or statutory, fitness for a particular purpose, title and non-infringement. In no event shall Microsoft and/or its respective suppliers be liable for any special, indirect or consequential damages or any damages whatsoever resulting from loss of use, data or profits, whether in an action of contract, negligence or other tortious action, arising out of or in connection with the use or performance of information available from the services.

The documents and related graphics contained herein could include technical inaccuracies or typographical errors. Changes are periodically added to the information herein. Microsoft and/or its respective suppliers may make improvements and/or changes in the product(s) and/or the program(s) described herein at any time. Partial screen shots may be viewed in full within the software version specified.

Microsoft<sup>®</sup> Windows<sup>®</sup>, and Microsoft Office<sup>®</sup> are registered trademarks of the Microsoft Corporation in the U.S.A. and other countries. This book is not sponsored or endorsed by or affiliated with the Microsoft Corporation.

Copyright © 2017, 2015, 2013 by Pearson Education, Inc., 221 River Street, Hoboken, New Jersey 07030. All rights reserved. Manufactured in the United States of America. This publication is protected by Copyright, and permission should be obtained from the publisher prior to any prohibited reproduction, storage in a retrieval system, or transmission in any form or by any means, electronic, mechanical, photocopying, recording, or likewise. To obtain permission(s) to use material from this work, please submit a written request to Pearson Education, Inc., Permissions Department, 221 River Street, Hoboken, New Jersey 07030.

Many of the designations by manufacturers and sellers to distinguish their products are claimed as trademarks. Where those designations appear in this book, and the publisher was aware of a trademark claim, the designations have been printed in initial caps or all caps.

#### Library of Congress Cataloging-in-Publication Data

Martocchio, Joseph J.

Strategic compensation: a human resource management approach / Joseph J. Martocchio.

pages cm Earlier edition: 2015. ISBN 978-0-13-432054-0 1. Compensation management. I. Title. HF5549.5.C67M284 2017 658.3'22—dc23

2015030687


10 9 8 7 6 5 4 3 2 1



ISBN 10: 0-13-432054-9 ISBN 13: 978-0-13-432054-0

## **Brief Table of Contents**

Part I Se	etting the Stage for Strategic Compensation 1
Chapter 1	Strategic Compensation: A Component of Human Resource Systems 2
Chapter 2	Contextual Influences on Compensation Practice 25
Part II Ba	ases For Pay 51
Chapter 3	Traditional Bases for Pay: Seniority and Merit 52
Chapter 4	Incentive Pay 77
Chapter 5	Person-Focused Pay 100
Part III D	esigning Compensation Systems 119
Chapter 6	Building Internally Consistent Compensation Systems 120
Chapter 7	Building Market-Competitive Compensation Systems 146
Chapter 8	Building Pay Structures that Recognize Employee Contributions 171
Part IV E	mployee Benefits 201
Chapter 9	Discretionary Benefits 202
Chapter 10	Legally Required Benefits 227
Part V Co	ontemporary Strategic Compensation Challenges 251
Chapter 11	Compensating Executives 252
Chapter 12	Compensating the Flexible Workforce: Contingent Employees and Flexible Work Schedules 280
Part VI Co	ompensation Issues Around the World 305
Chapter 13	Compensating Expatriates 306
Chapter 14	Pay and Benefits Outside the United States 325
<b>Epilogue</b>	343
Chapter 15	Challenges Facing Compensation Professionals 344



## **Contents**

Preface xvi

Part I	Setting	the Stage	for Str	rategic (	Compensat	ion 1
--------	---------	-----------	---------	-----------	-----------	-------

Chapter 1	Strategic Compensation: A Component of Human Resource Systems 2					
	Defining Strategic Compensation 3 What is Compensation? 3 What is Strategic Compensation? 3					
	What is Strategic Compensation? 3  Compensation as a Strategic Business Partner 5					
	Strategic Compensation Decisions 6					
	Competitive Business Strategy Choices 7 Compensation Decisions that Support the Firm's Strategy 8 Employee Roles Associated with Competitive Strategies 8					
	Building Blocks and Structure of Strategic					
	Compensation Systems 8					
	Building Blocks: Core Compensation and Employee Benefits 9 Fundamental Compensation System Design Elements 11 Alternative Pay Structure Configurations 13					
	Fitting the Compensation Function in an Organization's Structure 14					
	How HR Professionals Fit into the Corporate Hierarchy 14  The Compensation Profession 14  How the Compensation Function Fits into HR Departments 15					
	Stakeholders of the Compensation System 18					
	Employees 18					
	Line Managers 18 Executives 19					
	Unions 19					
	U.S. Government 19					
	■ COMPENSATION IN ACTION 19					
	Summary 20 • Key Terms 21 • Discussion Questions 21 ■ CASE: Competitive Strategy at Sportsman Shoes 21					
	■ CRUNCH THE NUMBERS! CALCULATING THE COSTS OF INCREASING THE TOTAL COMPENSATION BUDGET AT BUTCHER ENTERPRISES 22					
	• Endnotes 23					
Chapter 2	Contextual Influences on Compensation Practice 25 Interindustry Wage Differentials 26 Pay Differentials Based on Occupational Characteristics 27 Geographic Pay Differentials 29					
	Labor Unions 30					

Employment	Lave	Dortinant	+^	Componention	Dractico	22
Employment	Laws	Pertinent	ιο	Compensation	Practice	52

Income Continuity, Safety, and Work Hours 34

Pay Discrimination 38

Civil Rights Act of 1964 40

Accommodating Disabilities and Family Needs 43

Prevailing Wage Laws 44

■ COMPENSATION IN ACTION 45

Summary 45 • Key Terms 46 • Discussion Questions 46

- CASE: Exempt or Nonexempt? 47
- CRUNCH THE NUMBERS! WHETHER TO WORK OVERTIME OR HIRE ADDITIONAL EMPLOYEES 47
- Endnotes 48

## Part II Bases for Pay 51

## Chapter 3 Traditional Bases for Pay: Seniority and Merit 52

## Seniority and Longevity Pay 52

Historical Overview 53

Who Participates? 53

Effectiveness of Seniority Pay Systems 54

Design of Seniority Pay and Longevity Pay Plans 54

Advantages of Seniority Pay 56

Fitting Seniority Pay with Competitive Strategies 56

#### Merit Pay 57

Who Participates? 57

Exploring the Elements of Merit Pay 57

### Performance Appraisal 59

Types of Performance Appraisal Plans 60

Exploring the Performance Appraisal Process 65

## Strengthening the Pay-for-Performance Link 67

Link Performance Appraisals to Business Goals 68

Analyze Jobs 68

Communicate 68

Establish Effective Appraisals 68

Empower Employees 68

Differentiate among Performers 68

#### Possible Limitations of Merit Pay Programs 69

Failure to Differentiate among Performers 69

Poor Performance Measures 70

Supervisors' Biased Ratings of Employee Job

Performance 70

Lack of Open Communication between Management

and Employees 70

Undesirable Social Structures 70

Mounting Costs 71

Factors Other than Merit 71

Undesirable Competition 71

Little Motivational Value 71

■ COMPENSATION IN ACTION 71

Summary 72 • Key Terms 72 • Discussion Questions 73  CASE: Appraising Performance at Precision 73  CRUNCH THE NUMBERS! COSTS OF LONGEVITY AND MERIT PAY 74
• Endnotes 75
Incentive Pay 77
Exploring Incentive Pay 77
Contrasting Incentive Pay with Traditional Pay 78
Individual Incentives 79  Defining Individual Incentives 80
Types of Individual Incentive Plans 81
Advantages of Individual Incentive Pay Programs 83
Disadvantages of Individual Incentive Pay Programs 83
Group Incentives 84
Defining Group Incentives 85
Types of Group Incentive Plans 85
Advantages of Group Incentives 89 Disadvantages of Group Incentives 90
Company-wide Incentives 91
Defining Company-wide Incentives 91
Types of Company-wide Incentive Plans 91
Designing Incentive Pay Programs 93
Group versus Individual Incentives 93
Level of Risk 94
Complementing or Replacing Base Pay 94 Performance Criteria 94
Time Horizon: Short Term versus Long Term 95
■ COMPENSATION IN ACTION 95
Summary 96 • Key Terms 96 • Discussion Questions 96
■ CASE: Individual or Team Reward? 97
■ CRUNCH THE NUMBERS! CALCULATING PIECEWORK PAY AWARDS 97
• Endnotes 98
Person-Focused Pay 100
Defining Person-Focused Pay: Competency-Based, Pay-for-Knowledge,
and Skill-Based Pay 100
Usage of Person-Focused Pay Programs 103
Reasons to Adopt Person-Focused Pay Programs 104
Technological Innovation 104
Increased Global Competition 105
Varieties of Person-Focused Pay Programs 106
Contrasting Person-Focused Pay with Job-Based Pay 110
Advantages and Disadvantages of Person-Focused Pay Programs 111  Advantages 111
Advantages 111 Disadvantages 113
COMPENSATION IN ACTION 114
Summary 114 • Key Terms 115 • Discussion Questions 115
■ CASE: Person-Focused Pay at Mitron Computers 115
■ CRUNCH THE NUMBERS! TRAINING BUDGET COSTS 116
• Endnotes 117

**Chapter 4** 

**Chapter 5** 

## Part III Designing Compensation Systems 119

## Chapter 6 Building Internally Consistent Compensation Systems 120

## Internal Consistency 120

### Job Analysis 122

Steps in the Job Analysis Process 122

Legal Considerations for Job Analysis 127

Job Analysis Techniques 128

U.S. Department of Labor's Occupational Information Network (O\*NET) 128

### Job Evaluation 132

Compensable Factors 133

The Job Evaluation Process 134

### Job Evaluation Techniques 135

The Point Method 136

Alternative Job-Content Evaluation Approaches 139

Alternatives to Job Evaluation 140

## Internally Consistent Compensation Systems and Competitive Strategy 141

## ■ COMPENSATION IN ACTION 141

Summary 142 • Key Terms 142 • Discussion Questions 143

- CASE: Internal Consistency at Customers First 143
- CRUNCH THE NUMBERS! MODIFYING A JOB EVALUATION WORKSHEET 144
- Endnotes 145

## Chapter 7 Building Market-Competitive Compensation Systems 146

## Market-Competitive Pay Systems: The Basic Building Blocks 146

#### Compensation Surveys 147

Preliminary Considerations 147

Using Published Compensation Survey Data 148

Compensation Surveys: Strategic Considerations 151

Compensation Survey Data 153

Updating the Survey Data 160

## Integrating Internal Job Structures with External Market Pay Rates 162

#### Compensation Policies and Strategic Mandates 164

Pay Level Policies 164

Pay Mix Policies 165

■ COMPENSATION IN ACTION 166

Summary 167 • Key Terms 167 • Discussion Questions 168

- CASE: Nutriment's New Hires 168
- CRUNCH THE NUMBERS! UPDATING SALARY SURVEY DATA 169
- Endnotes 170

## Chapter 8 Building Pay Structures that Recognize Employee Contributions 171

### Constructing a Pay Structure 171

Step 1: Deciding on the Number of Pay Structures 172

Step 2: Determining a Market Pay Line 172

Step 3: Defining Pay Grades 174

Step 4: Calculating Pay Ranges for Each Pay Grade 175

Step 5: Evaluating the Results 178

## Designing Merit Pay Systems 179

Merit Increase Amounts 179

Timing 180

Recurring Versus Nonrecurring Merit Pay Increases 181

Present Level of Base Pay 181

Rewarding Performance: The Merit Pay Grid 181

Merit Pay Increase Budgets 183

### Designing Sales Incentive Compensation Plans 185

Alternative Sales Compensation Plans 186

Sales Compensation Plans and Competitive Strategy 187

Determining Fixed Pay and the Compensation Mix 188

## Designing Person-Focused Programs 189

Establishing Skill Blocks 189

Transition Matters 190

Training and Certification 191

In-House or Outsourcing Training 191

### Pay Structure Variations 192

Broadbanding 192

Two-Tier Pay Structures 194

■ COMPENSATION IN ACTION 195

Summary 196 • Key Terms 196 • Discussion Questions 197

- CASE: A New Sales Representative 197
- CRUNCH THE NUMBERS! CALCULATING PAY RANGE MINIMUMS, MAXIMUMS, AND PAY RANGE OVERLAP 198
- Endnotes 198

## **Part IV Employee Benefits**

#### Chapter 9 **Discretionary Benefits** 202

Origins of Discretionary Benefits 202

## Categories of Discretionary Benefits 204

Protection Programs 204

Paid Time Off 209

Services 211

## Legislation Pertinent to Discretionary Benefits 214

Internal Revenue Code 214

Employee Retirement Income Security Act of 1974 (ERISA) 215

Pension Protection Act of 2006 216

## Designing and Planning the Benefits Program 216

Determining Who Receives Coverage 217

Financing 217

Employee Choice 217

Cost Containment 218

Communication 218

## The Benefits and Costs of Discretionary Benefits 220

■ COMPENSATION IN ACTION 221

Summary 222 • Key Terms 222 • Discussion Questions 223

CASE: Time Off At Superior Software Services	ces	223
--	-----	-----

- CRUNCH THE NUMBERS! 401(K) PLAN CONTRIBUTIONS: ALLOWABLE AMOUNTS AND EMPLOYER MATCH 224
- Endnotes 225

## Chapter 10 Legally Required Benefits 227

## Origins of Legally Required Benefits 227

## Categories of Legally Required Benefits 228

Social Security Programs 228
Workers' Compensation 233
Family and Medical Leave 234
Health Insurance 236

## Health Insurance Program Design Alternatives 237

Fee-For-Service Plans 237

Managed Care Approach 239

Specialized Insurance Benefits 240

Consumer-Driven Health Care 241

## Additional Health Care Legislation 243

Consolidated Omnibus Budget Reconciliation Act of 1985 (COBRA) 243
Health Insurance Portability and Accountability Act of 1996 (HIPAA) 243

## The Benefits and Costs of Legally Required Benefits 244

■ COMPENSATION IN ACTION 245

Summary 246 • Key Terms 246 • Discussion Questions 247

- CASE: A Health Savings Account at Frontline PR 247
- CRUNCH THE NUMBERS! CALCULATING TAXES UNDER THE PATIENT PROTECTION AND AFFORDABLE CARE ACT 248
- Endnotes 248

## Part V Contemporary Strategic Compensation Challenges 251

## **Chapter 11 Compensating Executives 252**

## Contrasting Executive Pay with Pay for Nonexecutive Employees 252 Defining Executive Status 253

Who Are Executives? 253
Key Employees 253
Highly Compensated Employees 255

#### Executive Compensation Packages 255

Components of Current Core Compensation 255
Components of Deferred Core Compensation 257
Equity Agreements 257
Separation Agreements 259

Clawback Provisions 260

Employee Benefits: Enhanced Protection Program Benefits and Perquisites 260

## **Principles and Processes for Setting Executive**

#### Compensation 262

The Key Players in Setting Executive Compensation 262
Theoretical Explanations for Setting Executive Compensation 264

## **Executive Compensation Disclosure Rules 266**

Securities and Exchange Act of 1934 266

Wall Street Reform and Consumer Protection Act of 2010

(Dodd-Frank Act) 269

## Executive Compensation: Are U.S. Executives Paid Too Much? 270

Comparison between Executive Compensation and Compensation

for Other Worker Groups 270

Strategic Questions: Is Pay for Performance? 271

Ethical Considerations: Is Executive Compensation Fair? 272

International Competitiveness 273

■ COMPENSATION IN ACTION 274

Summary 275 • Key Terms 275 • Discussion Questions 276

- CASE: CEO Pay in the News 276
- CRUNCH THE NUMBERS! COMPARISON OF PAY WITHIN AND ACROSS INDUSTRIES 277
- Endnotes 277

## Chapter 12 Compensating the Flexible Workforce: Contingent Employees and Flexible Work Schedules 280

## The Contingent Workforce 280

Groups of Contingent Workers 281

Reasons for U.S. Employers' Increased Reliance on Contingent Workers 286

## Pay and Employee Benefits for Contingent Workers 287

Part-Time Employees 288

Temporary Employees 289

Leased Workers 290

Independent Contractors, Freelancers, and Consultants 291

## Flexible Work Schedules: Flextime, Compressed Workweeks, and Telecommuting 293

Flextime Schedules 294

Compressed Workweek Schedules 294

Telecommuting 295

Flexible Work Schedules: Balancing the Demands of Work Life and Home Life 295

## Pay and Employee Benefits for Flexible Employees 296

Pay 296

Employee Benefits 296

## Unions' Reactions to Contingent Workers and Flexible

Work Schedules 297

## Strategic Issues and Choices in Using Contingent and Flexible Workers 298

■ COMPENSATION IN ACTION 299

Summary 300 • Key Terms 301 • Discussion Questions 301

- CASE: Telecommuting at MedEx 301
- CRUNCH THE NUMBERS! CALCULATING THE COSTS OF FULL-TIME AND PART-TIME EMPLOYMENT 302
- Endnotes 303

## Part VI Compensation Issues Around the World 305

	Chapter 13	<b>Compensating Expatriates</b>	306
--	------------	---------------------------------	-----

## Competitive Advantage and How International Activities Fit In 307

Lowest-Cost Producers' Relocations to Cheaper Production Areas 307

Differentiation and the Search for New Global Markets 307

How Globalization is Affecting HR Departments 307

Complexity of International Compensation Programs 308

### Preliminary Considerations 308

Host Country Nationals, Third Country Nationals, and Expatriates:

Definitions and Relevance for Compensation Issues 309

Term of International Assignment 309

Staff Mobility 309

Equity: Pay Referent Groups 310

## Components of International Compensation Programs 310

## Setting Base Pay for U.S. Expatriates 310

Methods for Setting Base Pay 311

Purchasing Power 311

### Incentive Compensation for U.S. Expatriates 313

Foreign Service Premiums 313

Hardship Allowances 313

Mobility Premiums 314

### Establishing Employee Benefits for U.S. Expatriates 314

Standard Benefits for U.S. Expatriates 315

Enhanced Benefits for U.S. Expatriates 316

## Balance Sheet Approach for U.S. Expatriates' Compensation

Packages 317

Housing and Utilities 318

Goods and Services 319

Discretionary Income 319

Tax Considerations 319

#### Repatriation Pay Issues 320

■ COMPENSATION IN ACTION 320

Summary 321 • Key Terms 322 • Discussion Questions 322

- CASE: Jenkins Goes Abroad 323
- CRUNCH THE NUMBERS! CALCULATING AN EXPATRIATE'S BASE PAY AND INCENTIVES 323
- Endnotes 324

## Chapter 14 Pay and Benefits Outside the United States 325

Pertinent Concepts for Quantifying Elements in the Discussion of Pay and Benefits Outside the United States 326

North America 327

Canada 327

Mexico 329

South America 330

Brazil 330

Europe 331

Germany 331

#### Asia 333

India 333

People's Republic of China 334

■ COMPENSATION IN ACTION 336

Summary 337 • Key Terms 337 • Discussion Questions 338

- CASE: North American Expansion for Threads Apparel 338
- CRUNCH THE NUMBERS! COMPARING THE RATES OF CHANGE IN GDP PER CAPITA FOR SELECT COUNTRIES 339
- Endnotes 340

## Epilogue 343

## Chapter 15 Challenges Facing Compensation Professionals 344

Possible Increase to the Federal Minimum Wage Rate and Strengthening Overtime Pay Protections 345

Raising the Minimum Wage 345

Strengthening Overtime Pay Protections 346

Rising Wages in China 347

## Underemployment and the Compensation-Productivity Gap 348

Underemployment 348

The Compensation-Productivity Gap 351

## Workforce Demographic Shifts 352

Labor Force Diversity 352

Relevance for Employee Benefits 353

Summary 353 • Key Terms 354 • Discussion Questions 354

- CASE: Benefits for Part-Time Workers 354
- CRUNCH THE NUMBERS! CALCULATING REGIONAL AND INDUSTRY PAY DIFFERENCES IN CHINA 355
- Endnotes 356

Glossary 357
Author Index 376

Subject Index 378

## **Preface**

The measure of a company's success is as much a function of the way it manages its employees as it is a function of its structures and financial resources. Compensating employees represents a critical human resource management practice: Without strategic compensation systems, companies cannot attract and retain the best-qualified employees. Spending more than is necessary to attract and retain top talent adds costs unnecessarily to companies in search of competitive advantage.

The purpose of this book is to provide knowledge of the art and science of compensation practice and its role in promoting companies' competitive advantage. Students will be best prepared to assume the roles of competent compensation professionals if they possess a grounded understanding of compensation practices and the environments in which business professionals plan, implement, and evaluate compensation systems. Thus, we examine the context of compensation practice, the criteria used to compensate employees, compensation system design issues, employee benefits, challenges of compensating key strategic employee groups, pay and benefits around the world, and challenges facing compensation professionals.

## **New to the Ninth Edition**

- 1. Crunch the Numbers! are data driven exercises written to provide students with an opportunity to analyze data about one or more compensation issue contained within the respective chapters. One of the key skills a successful compensation professional should have is quantitative analysis for making informed compensation decisions. There are two exercises per chapter, which are assignable. The first exercise is contained at the end of each chapter and in MyManagementLab. An additional exercise appears in MyManagementLab only. Answers are found in the Instructors Manual and in the instructor's section of MyManagementLab.
- 2. Dozens of new company examples, including Apple Computer, Boeing, Uber, and Wyeth Pharmaceuticals, appear throughout the book, bringing discussions of compensation practices to life.
- 3. The ninth edition includes 39 additional concepts and practices to maintain the book's position on leading edge knowledge and practice. Some of these concepts and practices include definitive proxy statements, point factor leveling, and the newly approved CEO pay-ratio rule. More than 150 new endnotes document the substantially updated material. For example, Chapter 15 includes a discussion of a possible increase to the federal minimum wage rate and its potential impact on a company's practice.
- **4.** Each chapter contains a feature titled *Watch It* which highlights a short video of a company's experience with particular elements of compensation or HR-related issues, and it is integrated within the chapter material. The video and accompanying questions are available in MyManagementLab.
- 5. The ninth edition has 15 chapters, which is one fewer than in the eighth edition. Specifically, Chapter 10 in the eighth edition on retirement plans and health care plans has been revised and streamlined, and the material redistributed to Chapter 9 (Discretionary Benefits) and Chapter 10 (Legally Required Benefits). In the ninth edition, employer-sponsored retirement plans appear in Chapter 9 and employer-sponsored health care appears in Chapter 10, to properly represent this practice as a legally required benefit under the *Patient Protection and Affordable Care Act of 2010*.
- **6.** An expanded chapter summary is organized by learning objectives.

## MyManagementLab Suggested Activities

For the ninth edition, the author is excited that Pearson's MyManagementLab has been integrated fully into the text. These new features are outlined below. Making assessment activities available online for students to complete before coming to class will allow you the professor more discussion time during the class to review areas that students are having difficulty in comprehending.

## **Chapter Warm-Up**

Students can be assigned the Chapter Warm-Up before coming to class. Assigning these questions ahead of time will ensure that students are coming to class prepared.

#### Watch It

This feature recommends a video clip that can be assigned to students for outside classroom viewing or that can be watched in the classroom. The video corresponds to the chapter material and is accompanied by multiple choice questions that re-enforce student's comprehension of the chapter content.

#### **Crunch The Numbers**

There are two data-driven exercises per chapter, one in the book and both in MyManagementLab. Answers are found in the Instructors Manual and in MyManagementLab.

## **Assisted-Graded Writing Questions**

These are short essay questions that the students can complete as an assignment and submit to you, the professor, for grading.

## **About This Book**

This book contains 15 chapters, lending itself well to courses offered as 8-week modules, 10-week quarters or, 15-week semesters. The chapters are organized in six parts and an epilogue (contained in Chapter 15):

- Part I: Setting the Stage for Strategic Compensation
- Part II: Bases for Pay
- Part III: Designing Compensation Systems
- Part IV: Employee Benefits
- Part V: Contemporary Strategic Compensation Challenges
- Part VI: Compensation Issues Around the World
- Epilogue: Challenges Facing Compensation Professionals

Course instructors on an 8-week module schedule or a 10-week schedule might consider spending about two weeks on each part. Instructors on a 15-week schedule might consider spending about one week on each chapter.

A practical approach to teaching compensation will focus on the considerations and practices common in the field of compensation. This textbook is well suited to a variety of students, including undergraduate and master's degree students. In addition, this text was prepared for use by all business students, regardless of their majors. Both human resource management majors and other majors (e.g., accounting, finance, general management, international management, marketing, and organizational behavior) will benefit equally well from *Strategic Compensation*. After all, virtually every manager, regardless of functional area, will be involved in making compensation decisions. Both practitioners beginning work in compensation and current professionals will find *Strategic Compensation* a useful reference. Among the features, *Compensation in Action* will clarify the connections between compensation and other functions.

## **Available Teaching and Learning Aids**

The teaching and learning accessories are designed to promote a positive experience for both instructors and students.

A feature titled *Compensation in Action* appears at the end of every chapter in the text. This feature provides clear operational points to illustrate how line managers, employees, and compensation professionals interact to put compensation concepts into practice. The feature was prepared by Mr. Gentz Franz, Director of Development at the University of Illinois.

Short end-of-chapter cases have been included in the text. These cases were written by Professor Lori Long of Baldwin-Wallace College about real-world compensation issues, with questions to facilitate class discussion or to be used as homework assignments. The new *Crunch the Numbers!* feature, as described previously, appears in each chapter following the case as well as in MyManagementLab as assignable exercises. This feature provides students with an opportunity to provide a quantitative analysis of data pertinent to compensation practice.

## **Building Strategic Compensation Systems Project**

This accompanying experiental case available online in MyManagementLab will allow students to work in small compensation consulting teams charged with the responsibility for developing a compensation plan for a company named e-sonic. The project is divided into four sections. The first section, *Strategic Analysis*, is described fully in the casebook for faculty and students who choose to complete this optional analysis of the business environment prior to the remaining three sections that directly address compensation system design, and it relates to Chapter 1 of the textbook.

Section 1: Chapter 6
Section 2: Chapter 7

Section 3: Chapters 2 through 5, 8 through 9

The development of a strategic analysis provides context for all decisions made regarding students' compensation systems throughout the project. The strategic analysis reveals firm-specific challenges, objectives, and initiatives that allow students to align the goals of a compensation system effectively with that of their company strategy.

Section 1 introduces students to the specification of internally consistent job structures. Through writing job descriptions, the development of job structures, and both the development and implementation of a point job evaluation method to quantify job differences objectively, students build the framework for internal equity.

Section 2 shifts students' focus outside of their firm to understand its relationship with the external marketplace. Students will use market survey data to compare pay rates of positions inside the firm with those in the marketplace to establish the foundations of market-competitive pay. The analysis of market data also leads students to the determination of appropriate pay-policy mixes for each of their job structures. In this section, students are asked to use CompAnalysis software developed by Howard Weiss at Temple University, which is also available on MyManagementLab. The software is enabled to work in Apple and PC products.

Finally, in Section 3, students will recognize the contributions of employees through the creation of a merit-pay system and put their plan into action by paying employees within their firm. Hypothetical pay discrepancies are introduced to each student group for resolution within the parameters of their designed compensation system. They are tasked with many of the difficult decisions that compensation professionals face on a daily basis.

The Strategic Analysis section and Sections 1 through 3 may each be completed in two to three weeks, which fits well with semester-long courses. Instructors whose courses include a variety of additional activities or span only 7 to 10 weeks may have students complete only three of the four sections in either configuration (Strategic Analysis and Sections 1 and 2 or Sections 1 through 3). The instructor may have student groups prepare written reports or oral presentations to the class. Report outlines are included in the casebook.

## **Instructor Resources**

At the Instructor Resource Center, www.pearsonhighered.com/irc, instructors can easily register to gain access to a variety of instructor resources available with this text in downloadable format. If assistance is needed, our dedicated technical support team is ready to help with the media supplements that accompany this text. Visit http://247.pearsoned.com for answers to frequently asked questions and toll-free user support phone numbers.


The following supplements are available with this text:

- · Instructor's Resource Manual
- · Test Bank
- TestGen® Computerized Test Bank
- PowerPoint Presentation

## **Acknowledgments**

From Pearson Education, I would like to thank Senior Acquisitions Editor Kris Ellis-Levy, Program Manager Sarah Holle, and Project Manager Meghan DeMaio for their guidance and expertise, as well as for the many other professionals who worked behind the scenes in the design, marketing, and production of this edition. I thank each and every one of those individuals for their contributions.

Joseph J. Martocchio



# SETTING THE STAGE FOR STRATEGIC COMPENSATION

T

Chapter 1 STRATEGIC COMPENSATION

Chapter 2 CONTEXTUAL INFLUENCES ON COMPENSATION PRACTICE

 $\underline{My} Management \underline{Lab}^{@}$ 

You can access the CompAnalysis Software to complete the online Building Strategic Compensation Systems Project by logging into **www.mymanagementlab.com**.

1

## Strategic Compensation

## A Component of Human Resource Systems

## **Learning Objectives**

When you finish studying this chapter, you should be able to:

- **1-1.** Define strategic compensation.
- **1-2.** Summarize the role of compensation as a strategic business partner.
- **1-3.** Explain strategic compensation decisions.
- 1-4. Identify and discuss the building blocks and structural elements of strategic compensation systems.
- **1-5.** Describe the fit of the compensation function in organizations.
- 1-6. Identify the stakeholders of the compensation function and summarize their stakes in the work compensation professionals perform.

## CHAPTER WARM-UP!

If your professor has assigned this, go to the Assignments section of mymanagementlab.com to complete the Chapter Warm-Up! and see what you already know. After reading the chapter, you'll have a chance to take the Chapter Quiz! and see what you've learned.

Through the early twentieth century, manpower planning was the predecessor to contemporary human resource (HR) management. Manpower planning focused on the effective deployment of employees in factories to achieve the highest manufacturing output per employee per unit of time. That is, management sought to increase productivity (such as the number of handmade garments per hour) while also maintaining or lowering employee compensation costs. All else equal, higher employee productivity while maintaining or lowering employee compensation costs contributed to higher profitability for the firm.

Through the decades, mounting government regulation involving payroll taxes and laws centered on ensuring a minimum wage, prevailing wage, equal pay for equal work, and equal employment opportunity later gave rise to the personnel management function, of which compensation was a component. Legal compliance necessitated that personnel management take on the role of an administrative, support function to maintain compliance with the myriad details of employment laws (e.g., determining prevailing wages in localities). Personnel management departments also engaged in transactions (e.g., payroll administration) with an eye toward administrative efficiency. Administrative efficiency is essential because it can indirectly contribute to company success through cost control.

Since the early 1980s, there has been growing widespread recognition that managing employees or human resources can contribute *more directly* to competitive advantage. Competitive advantage describes a company's success when the company acquires or develops capabilities that facilitate outperforming the competition. For example, Walmart is a successful retailer, in part, because its sheer size enables it to negotiate lower prices with suppliers (e.g., of clothing) than smaller retailers. In turn, Walmart is able to sell products at a price advantage relative to most competitors. Other resources may include the employment of highly skilled employees who can operate and troubleshoot problems with sophisticated robotic equipment, which can increase the pace of production while also maintaining quality.

Designing HR practices with competitive advantage in mind casts HR as a strategic function rather than as one that focuses exclusively on conducting transactions. In a strategic role, HR professionals proactively put forth forward-looking principles and ideas, and they play an important role in contributing to successful business outcomes by attracting, motivating, and retaining highly qualified employees.

## DEFINING STRATEGIC COMPENSATION

"What is strategic compensation? Answering this question requires that we first answer the 1-1 Define strategic question, "What is compensation?"

compensation.

## What is Compensation?

Compensation represents both the intrinsic and extrinsic rewards employees receive for performing their jobs and for their membership as employees. Together, both intrinsic and extrinsic compensation describe a company's total compensation system, which we will look at more closely in this chapter, and, in even greater detail throughout the remainder of this textbook.

Intrinsic compensation reflects employees' psychological mind-sets that result from performing their jobs, for example, experiencing a great feeling from the belief that one's work matters in the lives of others. Perhaps it is easy to imagine that many health care providers feel this way. Extrinsic compensation includes both monetary and nonmonetary rewards. Organizational development professionals promote intrinsic compensation through effective job design. Compensation professionals are responsible for extrinsic compensation, which is the focus of this textbook.

Compensation professionals establish monetary compensation programs to reward employees according to their job seniority, performance levels, or for learning job-related knowledge or skills. Some describe this exchange as a pay-effort bargain. As we will discuss shortly, monetary compensation represents core compensation. Nonmonetary rewards include protection programs (e.g., medical insurance), paid time off (e.g., vacations), and services (e.g., day care assistance). Most compensation professionals refer to nonmonetary rewards as **employee benefits**. Employees receive some or all of these offerings as part of an employment arrangement. Rarely do employers base employee benefits on job performance. Employee benefits are becoming an increasingly important element of compensation packages. Since the so-called Great Recession (2007–2009) ended, fewer companies have offered pay increases and, those that do, are offering lower amounts (from roughly an average 3.8 percent increase to less than 2 percent).<sup>1</sup>

Both monetary and nonmonetary compensation represents costs to companies. In the case of core compensation, employers pay an hourly wage or salary. In the case of employee benefits, employers pay some or all of the cost for employees to have health insurance coverage rather than providing dedicated monetary payments, apart from wage or salary, to pay for health care.

## What Is Strategic Compensation?

Defining strategic compensation requires that we place the relevance and importance of compensation practices in a broader context where compensation practices are linked to competitive business strategy, as shown in Figure 1-1. Competitive business strategy refers to the

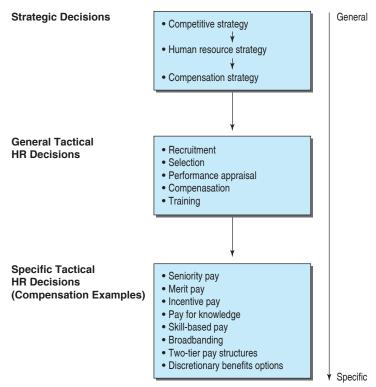


FIGURE 1-1 Relationship between Strategic Decisions and Compensation Practices

planned use of company resources—financial capital, equipment capital, and human capital—to promote and sustain competitive advantage. The time horizon for strategic decisions may span multiple years. For example, Exxon Mobil Corporation, a company in the oil and gas exploration industry, strives to be the world's premier petroleum and petrochemical company by achieving superior financial and operating results while simultaneously adhering to high ethical standards. Eli Lilly and Company, a manufacturer of pharmaceutical products, pursues a competitive strategy, which focuses on creating innovative medicines that improve patient health outcomes. 3

Human resource executives collaborate with company executives to develop human resource strategies. Human resource strategies specify the use of multiple HR practices to reinforce competitive business strategy. These statements are consistent with a company's competitive strategy. For example, Eli Lilly is well known for the innovative environment that it creates for employees to make discoveries for pharmaceutical products that will enhance the life of people throughout the world.<sup>4</sup>

Within the context of competitive business strategy and human resource strategy, compensation professionals practice strategic compensation. **Strategic compensation** refers to the design and implementation of compensation systems to reinforce the objectives of both HR strategies and competitive business strategies. Compensation and benefits executives work with the lead HR executive and the company's chief financial officer (CFO) to prepare total compensation strategies. At Lilly, it is evident that the use of compensation and benefits practices supports both human resource strategies and competitive strategies. Eli Lilly is well known for offering a balanced compensation and benefits program which recognizes employee contributions and embraces employees through recognition of their needs outside the workplace.<sup>5</sup>

## COMPENSATION AS A STRATEGIC BUSINESS PARTNER

As noted earlier, personnel administration was transformed from a purely administrative function, engaged in transactions such as payroll processing, to a competitive resource in many companies emerging during the 1980s. Technological advances (e.g., the use of robotics in manufacturing) and global competition (e.g., increased imports of Japanese automobiles) contributed greatly to the need for a strategic approach. As a strategic business partner, HR and compensation professionals today need to think like the chief executive officer (CEO) to become a strategic partner in achieving organizational plans and results.<sup>6</sup> Essentially, they must know more than just HR work. For example, GE's Human Resources Leadership Program (HRLP)<sup>8</sup> is an exemplar of these ideas. The HRLP provides participants with opportunities to learn HR competencies, global leadership skills, and business acumen through formal training and rotational assignments in areas such as compensation, staffing, and employment relations. Participants also receive exposure to GE executives and HR leaders to put their work in the context of strategic issues facing the company. In doing so, they understand the production and service sides of the business and help to determine the strategic capabilities of the company's workforce, both today and in the future. For example, increasing sales and building brand loyalty are important goals of soft drink companies such as Coca Cola and PepsiCo. Increasing sales requires hiring highly dedicated and motivated sales employees whose success is rewarded through innovative sales incentive arrangements.

Compensation professionals can give the CEO and CFO a powerful understanding of the role that employees play in the organization and the way it combines with business processes to expand or shrink shareholder value. Compensation professionals are integrating the goals of compensation with the goals of the organization and focusing on expanding its strategic and high-level corporate participation with an emphasis on adding value.

Perhaps a useful way to better understand *how* HR functions serve as a strategic business partner is to think about the role of capital for value creation. **Capital** refers to the factors that enable companies to generate income, higher company stock prices, economic value, strong positive brand identity, and reputation. There is a variety of capital that companies use to create value, including financial capital (cash) and capital equipment (state-of-the-art robotics used in manufacturing). Employees represent a specific type of capital called human capital. **Human capital**, as defined by economists, refers to sets of collective skills, knowledge, and abilities that employees can apply to create value for their employers. Companies purchase the use of human capital by paying employees an hourly wage or salary and providing benefits such as paid vacation and health insurance.

Compensation professionals can help leverage the value of human capital in a variety of ways. For example, well-designed merit pay programs reinforce excellent performance by awarding pay raises commensurate with performance attainments. The use of incentive pay practices is instrumental in changing the prevalent entitlement mentality U.S. workers have toward pay and in containing compensation costs by awarding one-time increases to base pay once work objectives have been attained. Pay-for-knowledge and skill-based pay programs are key to giving employees the necessary knowledge and skills to use new workplace technology effectively. Management can use discretionary benefit offerings to promote particular employee behaviors that have strategic value. For example, employees who take advantage of tuition reimbursement programs gain knowledge and skills that directly add value to the work they do. In line with these ideas, Bosch offers a unique program to individuals who are pursuing PhD degrees at well-respected universities. The company hires doctoral candidates on a limited-term basis while these students undertake dissertation work under the auspices of Bosch scientists who are working on pressing company matters of scientific importance. This

**1-2** Summarize the role of compensation as a strategic business partner.

arrangement is a win-win situation because students have direct access to research facilities and Bosch benefits from individuals who are gaining state-of-the-art knowledge and skills in their doctoral programs.

## STRATEGIC COMPENSATION DECISIONS

**1-3** Explain strategic compensation decisions.

Compensation professionals provide a strategic contribution to the company when they can answer *yes* to the following three questions:

- Does compensation strategy fit well with the objectives of competitive business and HR strategies?
- Does the choice and design of compensation practices fit well to support compensation strategy?
- Does the implementation of compensation practices effectively direct employee behavior to enhance job performance that supports the choice of compensation practices?

Companies base strategy formulation on environmental scanning activities. Discerning threats and opportunities is the main focus of environmental scanning. A threat suggests a negative situation in which loss is likely and over which an individual has relatively little control. An opportunity implies a positive situation in which gain is likely and over which an individual has a fair amount of control. <sup>10</sup>

For instance, many oil and gas extraction companies in the United States are facing threats to market share and profitability as the supply of oil worldwide is increasing more quickly than the demand for it. Saudi Arabia, which is one of the top oil producing countries in the world, continues to pump crude oil, contributing to a glut. Historically, Saudi Arabia limited oil production, which led to lower supply relative to demand, leading to higher prices. The Saudis have departed from business as usual as a rivalry with U.S. energy companies has grown. <sup>11</sup> Extraction and refining processes in the United States are more costly than in most other countries, including Saudi Arabia, which threatens the competitive advantage of the U.S.-based companies extracting and oil refining activities in the United States.

Government regulation provides U.S. pharmaceutical companies with the opportunity to recoup research and development costs as well as generate profits from the sale of products for which they have U.S. patent protection. For a limited period of a few to several years, the U.S. government grants these companies exclusivity. That is, no other company may manufacture or sell the product during this period. Without exclusivity provisions, pharmaceutical companies such as Wyeth Pharmaceuticals would be placed at a competitive disadvantage because other companies would manufacture and distribute a therapeutically equivalent product at a lower cost. For example, Wyeth Pharmaceuticals developed *Protonix*, a product which treats gastro esophageal reflux disease. The company enjoyed exclusivity protection for several years until 2011. The expiration of an exclusivity clause poses a threat for, in this case, Wyeth Pharmaceuticals; yet, an opportunity for more pharmaceutical companies to compete for market share. For example, Teva Pharmaceuticals has been selling pantoprazole, a therapeutically generic version of Protonix, at a lower price. These so-called generic alternatives are less expensive because companies that manufacture and distribute them do not have research and development costs to recoup. Many health insurance companies refuse to provide coverage for brand name products where less expensive generic alternatives are available.

McDonald's, a fast food restaurant chain, is facing at least three noteworthy threats to its future success. <sup>12</sup> First, shifting consumer preferences, particularly among the younger generation in the United States, for healthy food options in a relaxed, casual environment is contributing to McDonald's falling out of favor. While changing preferences are threatening McDonald's future success, restaurant chains like Panera Bread Company are catering to changing preferences.

Second, McDonald's less customizable menu that has a plethora of choices appears to have led to increasing wait times, which is contributing to declining patronage. Third, political tensions between the U.S. and Moscow over the conflict in the Ukraine have led to closing many McDonald's restaurants in those and other foreign countries. 13

## **Competitive Business Strategy Choices**

Companies use a variety of terms to describe competitive business strategy choices. These choices fundamentally focus on attaining competitive advantage either by achieving lowest cost or product (service) differentiation. In reality, most companies pursue strategies that contain elements of both.

LOWEST-COST STRATEGY The cost leadership or lowest-cost strategy focuses on gaining competitive advantage by being the lowest-cost producer of a product or service within the marketplace, while selling the product or service at a price advantage relative to the industry average. Lowest-cost strategies require aggressive construction of efficient-scale facilities and vigorous pursuit of cost minimization in areas such as operations, marketing, and HR.

Ryanair, a low-cost commercial airline based in Ireland, is an excellent illustration of an organization that pursues a lowest-cost strategy because its management successfully reduced operations costs. At least four noteworthy decisions have contributed to Ryanair's goals. First, Ryanair's training and aircraft maintenance costs are lower than similar competitors' costs because the airline uses only Boeing 737 aircraft. Ryanair enjoys substantial cost savings because it does not need to buy different curricula for training flight attendants, mechanics, and pilots to learn about procedures specific to different aircraft makes (e.g., Boeing) and models (e.g., Boeing 747). Second, newer aircraft sport spartan seats that do not recline, have seat-back pockets, or have life jackets stowed under the seat (life jackets are stowed elsewhere on Ryanair planes). Not only does such seating cost less, but it also allows service personnel to clean aircraft more quickly, saving on labor costs. Third, Ryanair airplanes have one toilet to make room for additional passenger seats. Fourth, Ryanair passengers are required to carry their luggage to the plane, reducing the costs of baggage handling.

DIFFERENTIATION STRATEGY Companies adopt differentiation strategies to develop products or services that are unique from those of their competitors. Differentiation strategy can take many forms, including design or brand image, technology, features, customer service, and price. Differentiation strategies lead to competitive advantage through building brand loyalty among devoted consumers. Brand-loyal consumers are probably less sensitive to price increases, which enables companies to invest in research and development initiatives to further differentiate themselves from competing companies.

Apple Computer relies on a differentiation strategy to increase market demand and loyalty. Apple's products are successful, in large part, because they have always been designed to be on the leading edge compared to the competition. Even in the face of strong competition, Apple continually excels in creating demand for its products such as iPhones, iPads, and iPods, enabling them control over pricing through product differentiation, innovative advertising, and creative publicity prior to unveiling products.

The following Watch It! video illustrates the basics of competitive business strategy. These concepts, which we've described previously, are illustrated by comparing the strategies of two computer manufacturers, ACER and Hewlett-Packard.

#### WATCH IT!



If your professor has assigned this, go to the Assignments section of mymanagementlab.com to complete the video exercise titled Acer vs. HP: Can Acer Surpass HP?

## **Compensation Decisions that Support the Firm's Strategy**

Compensation professionals support strategic initiatives through the design and implementation of compensation systems. Two broad elements are the basis for compensation professionals' work. These include basic building blocks and structural design elements, which we will indtroduce later in this chapter. For example, compensation professionals make decisions about whether to use (and how to design) pay-for-performance practices, whether setting pay levels that exceed typical market pay rates, and whether to create a pay mix that emphasizes long-term over short-term incentives. The totality of choices should fit well with cost or differentiation objectives and with an eye toward rewarding behaviors that support these objectives.

## **Employee Roles Associated with Competitive Strategies**

Common wisdom and experience tell us that HR professionals must decide which employee roles are instrumental to the attainment of competitive strategies. Knowledge of these required roles should enable HR professionals to implement HR practices that encourage enactment of these roles. Of course, compensation professionals are responsible for designing and implementing compensation practices that elicit strategy-consistent employee roles.

For the lowest-cost strategy, the imperative is to reduce output costs per employee. The desired employee roles for attaining a lowest-cost strategy include repetitive and predictable behaviors, a relatively short-term focus, primarily autonomous or individual activity, high concern for quantity of output, and a primary concern for results. Compared with lowest-cost strategies, successful attainment of differentiation strategies depends on employee creativity, openness to novel work approaches, and willingness to take risks. In addition, differentiation strategies require longer time frames to provide sufficient opportunity to yield the benefits of these behaviors.

## BUILDING BLOCKS AND STRUCTURE OF STRATEGIC COMPENSATION SYSTEMS

As we discussed previously, extrinsic compensation includes both monetary (core compensation) and nonmonetary rewards (employee benefits). Figure 1-2 lists the main compensation building blocks. The building blocks are embedded within a system of three structural elements that ultimately support compensation strategies. These structural elements include internally

**1-4** Identify and discuss the building blocks and structural elements of strategic compensation systems.

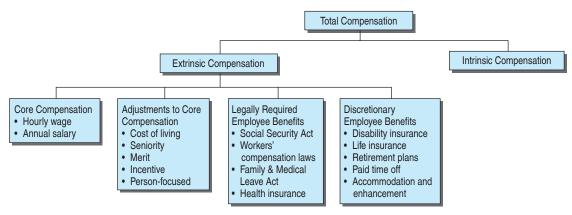


FIGURE 1-2 Compensation System Building Blocks

## **TABLE 1-1** Elements of Core Compensation

#### **Base Pay**

- · Hourly pay
- · Annual salary

### How Base Pay Is Adjusted over Time

- · Cost-of-living adjustments
- · Seniority pay
- Merit pay
- · Incentive pay
- · Person-focused pay or competency-based pay: pay-for-knowledge, skill-based pay

consistent job structures, market competitive pay structures, and structures that recognize employee contributions.

## **Building Blocks: Core Compensation and Employee Benefits**

**CORE COMPENSATION** There are two categories of core compensation: base pay and base pay adjustments over time. The specific practices associated with each category are listed in Table 1-1.

Employees receive **base pay**, or money, for performing their jobs (Chapter 7). Base pay is recurring; that is, employees continue to receive base pay as long as they remain in their jobs. Companies disburse base pay to employees in one of two forms: **hourly pay or wage**, or as **salary**. Employees earn hourly pay for each hour worked. They earn salaries for performing their jobs, regardless of the actual number of hours worked. Companies measure salary on an annual basis. The *Fair Labor Standards Act (FLSA)* (Chapter 2) established criteria for determining whether employees should be paid hourly or by salary. In 2012, the average weekly rate for workers was \$818.<sup>14</sup>

Companies typically set base pay amounts for jobs according to the level of skill, effort, and responsibility required to perform the jobs and the severity of the working conditions. Compensation professionals refer to skill, effort, responsibility, and working condition factors as **compensable factors** because they influence pay level (Chapters 2 and 6). Courts of law use these four compensable factors to determine whether jobs are equal per the *Equal Pay Act of 1963 (EPA)*. According to the EPA, it is against the law to pay women less than men for performing equal work though there are exceptions, which we will discuss in Chapter 2. Compensation professionals use these compensable factors to help meet three pressing challenges, which we will introduce later in this chapter: internal consistency (Chapter 6), market competitiveness (Chapter 7), and recognition of individual contributions (Chapter 8).

Over time, employers adjust employees' base pay to recognize increases in the cost of living, differences in employees' performance, or differences in employees' acquisition of job-related knowledge and skills. We will discuss these core compensation elements next.

Cost-of-living adjustments (COLAs) represent periodic base pay increases that are founded on changes in prices as recorded by the Consumer Price Index (CPI). In recent years, the typical COLA equaled approximately 2 to 3 percent annually. COLAs enable workers to maintain their purchasing power and standard of living by adjusting base pay for inflation. COLAs are most common among workers represented by unions. Union leaders fought hard for these improvements to maintain their members' loyalty and support. Many employers use the CPI to adjust base pay levels for newly hired employees.

Seniority pay systems reward employees with periodic additions to base pay according to employees' length of service in performing their jobs (Chapter 3). These pay plans assume that employees become more valuable to companies with time and that valued employees